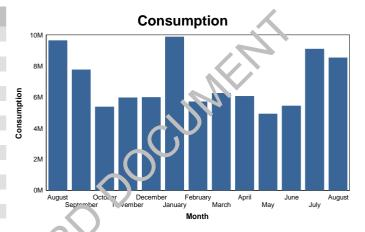
Lewes Board of Public Works Billing Revenues and Quantities

August (2017 - 2018)

Electric

	No. of Meters	Same Month Last Year	Revenue	•,	Same Month Last Year	KWH Consumed	Same Month Last Year
Residential	3,264	3,249	\$ 510,234	\$	573,046	4,021,114	4,679,909
Commercial	395	398	\$ 141,550	\$	139,732	1,013,710	1,069,558
Industrial	33	33	\$ 337,024	\$	386,369	3,149,786	3,576,373
City	21	21	\$ 12,956	\$	14,919	95,513	110,927
BPW	40	41	\$ 30,206	\$	26,674	269,559	218,311
Total	3,753	3,742	\$ 1,031,970	\$	1,140,740	8,549,682	9,655,078

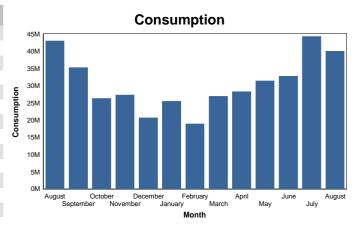
Financial Year	Month	KWH Consumed
2016 - 2017	August	9,655,078
	September	7,774,055
	October	5,379,368
	November	5,976,305
	December	5,994,101
	January	9,890,263
	February	5,726,675
	March	6,264,274
2017 - 2018	April	6,069,281
	May	4,932,724
	June	5,447,648
	July	9,107,925
	August	8,549,682



Wate

	No. of Meters	Same Month Last Year		Revenue	,	Same Month Last Year	GAL Consumed	Same Month Last Year
Residential	2,952	2,922	\$_	115,815	\$	77,360	16,903,498	19,717,405
Commercial	142	141	*	21,480	\$	13,963	8,449,000	5,302,200
Industrial	32	30	ъ	32,657	\$	37,705	14,201,700	17,542,600
City	13	Ve	\$	1,028	\$	943	379,300	364,200
BPW	4	3	\$	193	\$	128	36,900	18,800
Total	3,143	3,110	\$	171,173	\$	130,100	39,970,398	42,945,205

Financial Year	Month	GAL Consumed
2016 - 2017	August	42,945,205
	Scritcmber	35,210,203
	າວເບລer	26,337,104
	November	27,296,102
	December	20,673,036
	January	25,462,871
	February	18,935,904
	March	26,921,642
2017 - 2018	April	28,239,244
	May	31,374,448
	June	32,716,533
	July	44,247,097
	August	39,970,398



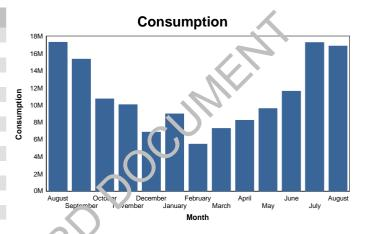
Lewes Board of Public Works Billing Revenues and Quantities

August (2017 - 2018)

Sewage

	No. of Meters	Same Month Last Year	Revenue	Ş	Same Month Last Year	GAL Consumed	Same Month Last Year
Residential	2,668	2,646	\$ 201,639	\$	205,792	11,301,880	12,313,325
Commercial	131	130	\$ 23,825	\$	21,393	2,107,520	1,730,320
Industrial	27	27	\$ 29,324	\$	28,542	3,146,080	2,997,600
City	13	13	\$ 2,699	\$	2,396	304,080	254,400
BPW	3	2	\$ 337	\$	290	9,920	10,640
Total	2,842	2,818	\$ 257,824	\$	258,413	16,869,480	17,306,285

Financial Year	Month	GAL Consumed
2016 - 2017	August	17,306,285
	September	15,351,466
	October	10,752,146
	November	10,073,408
	December	6,890,173
	January	8,998,779
	February	5,491,486
	March	7,320,048
2017 - 2018	April	8,263,719
	May	9,609,301
	June	11,628,427
	July	17,275,258
	August	16,869,480
	_	, ,



Storm Wilter

	No. of Meters	Same Month Last Year		Revenue	,	Same Month Last Year	GAL Consumed	Same Month Last Year
Residential	2,734	2,723	\$	13,690	\$	13,605	0	0
Commercial	141	140	€ →	1,410	\$	1,400	0	0
Industrial	28	26		580	\$	540	0	0
City	13	1.	Tô	130	\$	140	0	0
BPW	6	5	\$	70	\$	60	0	0
Total	2,922	2,908	\$	15,880	\$	15,745	0	0
PRELITA								

Lewes Board of Public Works Billing Revenues and Quantities

August (2017 - 2018)

Irrigation

	No. of Meters	Same Month Last Year	Revenue	•	Same Month Last Year	GAL Consumed	Same Month Last Year
Residential	448	435	\$ 17,404	\$	13,589	6,619,300	5,898,800
Commercial	28	28	\$ 1,052	\$	1,047	433,100	445,900
Industrial	4	4	\$ 487	\$	380	220,200	174,300
City	5	5	\$ 567	\$	389	246,900	162,900
Total	485	472	\$ 19,510	\$	15,405	7,519,500	6,681,900

Financial Year	Month	GAL Consumed		
2016 - 2017	August	6,681,900	10M	
	September	5,998,200		
	October	3,858,100	8M	
	November	2,186,300	0	
	December	253,500	E	
	January	106,300	Dtio 6M	
	February	48,200	sun	
	March	141,100	Consumption MP	
2017 - 2018	April	549,800		
2017 - 2018	May	4,536,100	2M	
	June	4,530,100		
		4,611,500	ОМ	
	July	8,249,500		August Octrue September N
	August	7,519,500		
	2PELIN	MARY	OP	

